K. J. SOMAIYA COLLEGE OF SCIENCE & COMMERCE

Autonomous (Affiliated to University of Mumbai)
Re-accredited A Grade by NAAC

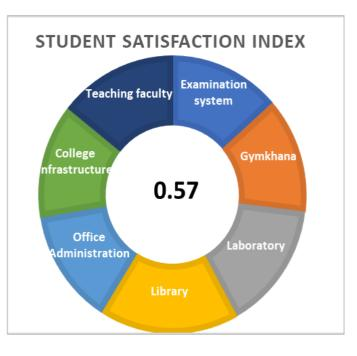
Students Satisfaction Index feedback 2023-2024

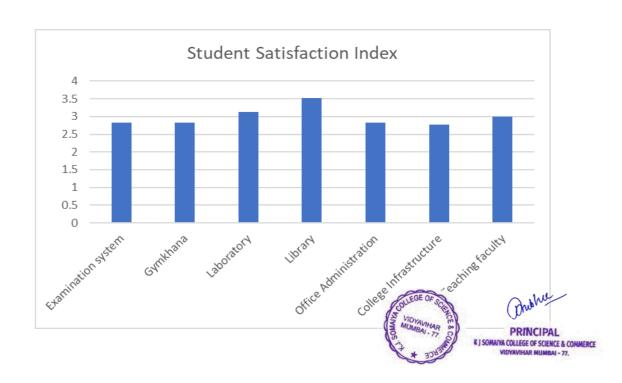
Overall report

Number of Students responded: 523

The curriculum aspects are rated on the scale of 1 to 5 Below Average 2. Average 3. Good 4. Very Good 5. Excellent

Que	Facilities/	Weighted Avg	Student
	Systems of	(scale of 5)	satisfaction
No	college		index (/1)
1	Examination system	2.83	0.56
2	Gymkhana	2.83	0.56
3	Laboratory	3.13	0.62
4	Library	3.52	0.56
5	Office Administration	2.83	0.55
6	College Infrastructure	2.78	0.59
7	Teaching faculty	2.99	0.59
	Overall	2.98	.57





K.J. SOMAIYA COLLEGE OF SCIENCE & COMMERCE

Autonomous (Affiliated to University of Mumbai) Re-accredited A Grade by NAAC

Students Satisfaction Index feedback 2023-2024

A	Examination System						
Que. No	Criteria	1	2	3	4	5	Weighted Avg
1	Fairness in the examination	8.33	29.17	37.50	4.17	20.83	3.00
2	Nature of the assessment	4.17	33.33	37.50	8.33	16.67	3.00
3	Declaration of results in time	25.00	33.33	25.00	4.17	12.50	2.46
4	Communication from examination cell regarding Examination procedures, such as Timetable, Issue of hall tickets, results, etc	8.33	33.33	37.50	4.17	16.67	2.88
	Final score						2.83
В	Gymkhana						
Que. No	Criteria	1	2	3	4	5	Weighted Avg
1	Punctuality/availability of gymkhana staff	16.67	37.50	20.83	12.50	12.50	2.67
2	Quality of services offered	16.67	37.50	20.83	12.50	12.50	2.67
3	Attitude of trainer/staff towards student	8.33	29.17	29.17	12.50	20.83	3.08
4	Availability of sports material	16.67	29.17	20.83	12.50	20.83	2.92
	Final score						






С	Laboratory						
Que. No	Criteria	1	2	3	4	5	Weighted Avg
1	General facilities in the lab	0.00	50.00	12.50	25.00	12.50	3.00
2	Availability of Equipment/apparatus	8.33	29.17	25.00	29.17	8.33	3.00
3	Safety measures in the lab	0.00	33.33	37.50	12.50	16.67	3.13
4	Assistance from non-teaching staff	0.00	20.83	45.83	12.50	20.83	3.33
5	Helpfulness and politeness of staff involved	0.00	37.50	25.00	16.67	20.83	3.21
6	Display of SOP for each apparatus	4.17	33.33	29.17	12.50	20.83	3.13
					Fin	al score	3.13
D	Library						
Que. No	Criteria	1	2	3	4	5	Weighted Avg
1	Reading room facilities	0.00	12.50	41.67	25.00	20.83	3.54
2	Availability of the books you require	0.00	8.33	41.67	25.00	25.00	3.67
3	Availability of the reference books	4.17	4.17	45.83	20.83	25.00	3.58
4	Guidance by the librarian /Ass. Librarian	4.17	8.33	50.00	16.67	20.83	3.42
5	Helpfulness and politeness of staff involved	4.17	12.50	41.67	25.00	16.67	3.38
6	Availability of internet facility	0.00	16.67	37.50	25.00	20.83	3.50
7	Availability of news papers	0.00	20.83	29.17	29.17	20.83	3.50
8	Availability of e-books/ Journals	4.17	16.67	29.17	29.17	20.83	3.46
9	Timings of the library	0.00	12.50	37.50	33.33	16.67	3.54
10	Usefulness of Library Website	0.00	12.50	37.50	29.17	20.83	3.58
11	Overall Library services	0.00	8.33	41.67	33.33	16.67	3.58
12	Book exhibition organized by library	0.00	12.50	41.67	25.00	20.83	3.54
	Final score						

PRINCIPAL

K J SOMAIYA COLLEGE OF SCIENCE & COMMERCE
VIDYAVIHAR MUMBAI - 77.

E	Office Administration						
Que.	Criteria	1	2	3	4	5	Weighted
No							Avg
	Availability of the office staff at the	counter f	or:	T	ı	1	
1	Railway concession	20.83	29.17	25.00	12.50	12.50	2.67
2	Bonafide certificate	8.33	33.33	29.17	16.67	12.50	2.92
3	Roll call /Marks sheet distribution	4.17	45.83	16.67	20.83	12.50	2.92
4	Eligibility/Enrolment	4.17	45.83	16.67	20.83	12.50	2.92
5	Scholarship/Reserved category information	8.33	45.83	16.67	16.67	12.50	2.79
6	Availability of Cashier	4.17	41.67	25.00	16.67	12.50	2.92
7	Generation	4.17	41.67	12.50	25.00	16.67	3.08
8	General enquiry	4.17	45.83	12.50	20.83	16.67	3.00
9	Admission related technical assistance	4.17	45.83	12.50	25.00	12.50	2.96
10	Attestation by college office	4.17	45.83	12.50	25.00	12.50	2.96
	Time taken to get the document at	office					
1	Railway concession	25.00	41.67	16.67	4.17	12.50	2.38
2	Bonafide certificate	12.50	41.67	20.83	8.33	16.67	2.75
3	Roll call /Marks sheet distribution	4.17	50.00	20.83	12.50	12.50	2.79
4	Eligibility/Enrolment	4.17	54.17	16.67	12.50	12.50	2.75
5	Scholarship/Reserved category information	4.17	54.17	20.83	8.33	12.50	2.71
		1	I	I	Fin	al Score	2.83



F	College Infrastructure						
Que. No	Criteria	1	2	3	4	5	Weighted Avg
1	Class rooms conditions:	16.67	29.17	37.50	12.50	4.17	2.58
2	Classroom furniture & fixture	16.67	29.17	37.50	8.33	8.33	2.63
3	Availability of Drinking water	8.33	16.67	45.83	20.83	8.33	3.04
4	Water supply and cleanliness of toilets	4.17	16.67	41.67	25.00	12.50	3.25
5	Availability of WIFI in classroom	33.33	20.83	33.33	4.17	8.33	2.33
6	Availability of Ambient environment in classroom	8.33	25.00	45.83	12.50	8.33	2.88
	Final score						2.78
G	Teaching faculty						
Que.	Criteria	1	2	3	4	5	Weighted
No	Citteria		_				Avg
1	The quality of teaching by faculty and bringing academic excellence	0.00	41.67	33.33	4.17	20.83	3.04
2	The willingness of the faculty to provide additional assistance when needed.	4.17	33.33	33.33	12.50	16.67	3.04
3	The faculty follows the course outline well	0.00	37.50	37.50	16.67	8.33	2.96
4	The course objectives are discussed by the faculty	0.00	41.67	33.33	12.50	12.50	2.96
5	The faculty summarizes the lesson at the end of the discussion	0.00	41.67	33.33	8.33	16.67	3.00
6	Action taken by faculties during difficult situation.	4.17	33.33	37.50	8.33	16.67	3.00
7	Quality of Mentoring of the teacher.	4.17	29.17	41.67	8.33	16.67	3.04

8	Availability/Interaction with counsellor on campus.	8.33	29.17	37.50	12.50	12.50	2.92
	Final score						2.99

VS Rukaeni.

Dr. Vanita Kulkarni Convenor: feedback Committee



Dr. Pradnya Prabhu Principal